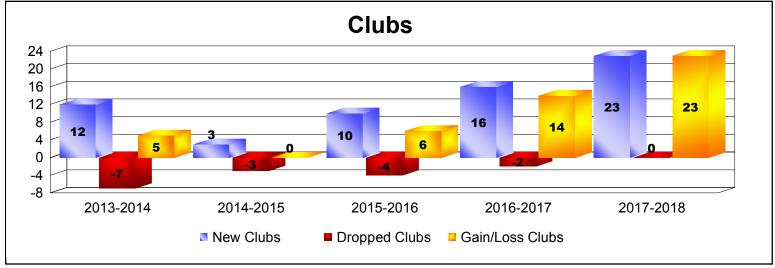
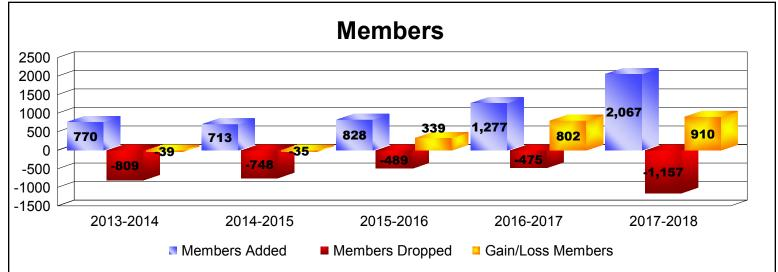
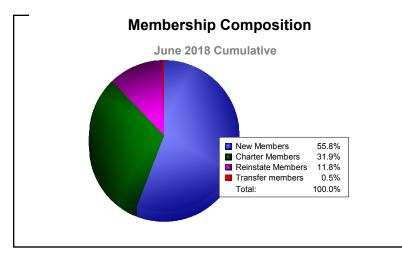
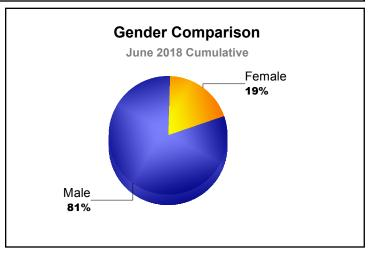
District 318 E As of June 2018 Cumulative

Year	New Clubs	Dropped Clubs	Gain/ Loss Clubs	New Members	Charter Members	Reinstate Members	Transfer Members	Total Member Added	Total Members Dropped	Gain/ Loss Members
2013-2014	12	-7	5	457	292	18	3	770	-809	-39
2014-2015	3	-3	0	400	194	113	6	713	-748	-35
2015-2016	10	-4	6	509	269	43	7	828	-489	339
2016-2017	16	-2	14	826	416	18	17	1277	-475	802
2017-2018	23	0	23	1154	660	243	10	2067	-1157	910
Average	13	-3	10	669	366	87	9	1131	-736	395









MBR0065 Page 1 of 1 8/27/2018 9:24:56AM